### Children, Families and Education

**Unaccompanied and Separated Children (UASC)** 

Report for GPAC



### Risk Register UASC

	There is a risk that	Consequence / Impact	Risk Owner Accountable for Delivery	Mitigating Actions Taken	Risk Rating (Impact x Likelihood)
1	Numbers of UASC / care leavers looked after increase	The significant and increasing numbers of unaccompanied asylum seeking children (UASC) / 'care leavers looked after' arriving within the borough (above the national average) places substantial additional financial pressures on the Council in order to deliver its statutory obligations.		Engagement with the DfE, Home Office and MHCLG to address the funding imbalance, costs of supporting Home Office operations in the borough, supported transfer of UASC to other LA's and support with advancing immigration applications for current young people.  Undertaking Human Rights Assessments for Care Leavers who are Appeal Rights Exhausted. Continued use of the pan London rota to place 16-18 young people with partner LA's.  Engagement in the consultation for the plan to restart the National Transfer Scheme.	5 x 5 = 25  RED

## Funding rates for UASC and former UASC care leavers

- The Funding rates for Croydon and all Local Authorities who look after UASC above the 0.07% threshold increased in April 2020. We now receive a flat rate of £143 **per night per child** until they reach 18 years old.
- The rate for the previous year was £137.50 per child per night for under 16 year olds and £114 per night per child for 16 – 17 year olds.
- Croydon receives the national rate of £240 per week for each former UASC care leaver who is in range for grant funding. Grant funding stops if a young person is declared Appeal Rights Exhausted, is over 21 years old and not in a recognised programme of education or training, if their asylum claim is declared as not being valid or if in custody or subject to a long term hospital admission.

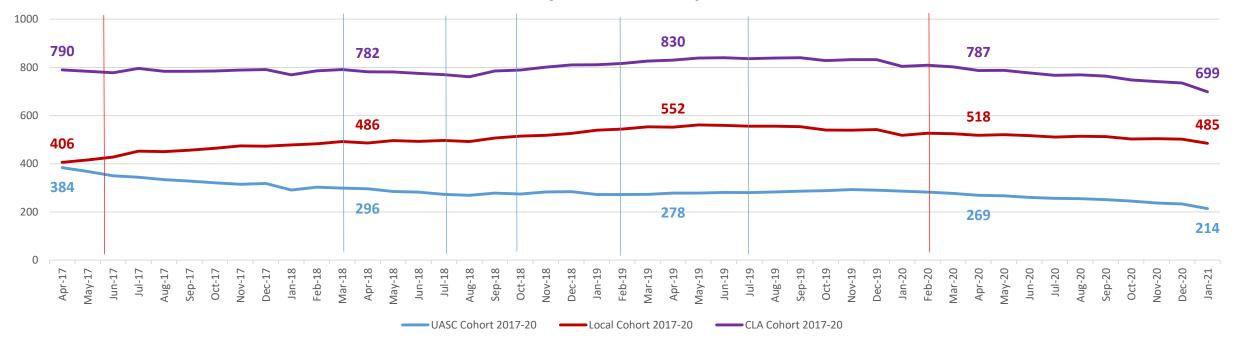
# 2019/2020 UASC expenditure and Income (Finance)

		2020-21	2019-20
		December Forecast	Final Outturn
APPEALS RIGHTS EXHAUSTED (ARE)	EXPENDITURE	2,959,591	2,732,666
APPEALS RIGHTS EXHAUSTED (ARE)	INCOME	0	0
		2,959,591	2,732,666
C1232R : CHILDREN IN CARE (UASC)	INCOME	-15,355,700	-13,326,688
C1232R : CHILDREN IN CARE (UASC)	EXPENDITURE	17,063,384	23,562,257
		1,707,684	10,235,569
C1233R : LEAVING CARE (UASC)	INCOME	-4,459,000	-3,213,645
C1233R : LEAVING CARE (UASC)	EXPENDITURE	6,399,042	3,807,967
		1,940,042	594,322
TOTAL		6,607,317	13,562,557
Average Costs per day			
	UASC (up to 17 years old)	2020/21*	2019/20
	Average costs per day	£176.00	£176.00
	Average fund per day	£143.00	£125.75
	Variance (average)	£33.00	£50.25
	*assumed 2020/21 average costs pe	er day the same as 2019/20	

CROYDON www.croydon.gov.uk

## Children Looked After – UASC and Local Children

#### CLA cohort, by local/UASC Apr 17 - Jan 21



CLA numbers peaked for all CLA and local children in April 19 and since then have continued to reduce month on month.

#### Total CLA end of January 2021 was 699, with Local CLA 485 and UASC 214

229 local CLA are in Croydon in house fostering

99 UASC are in Croydon in house fostering

153 local CLA are in external IFA fostering placements

106 UASC are in external IFA fostering

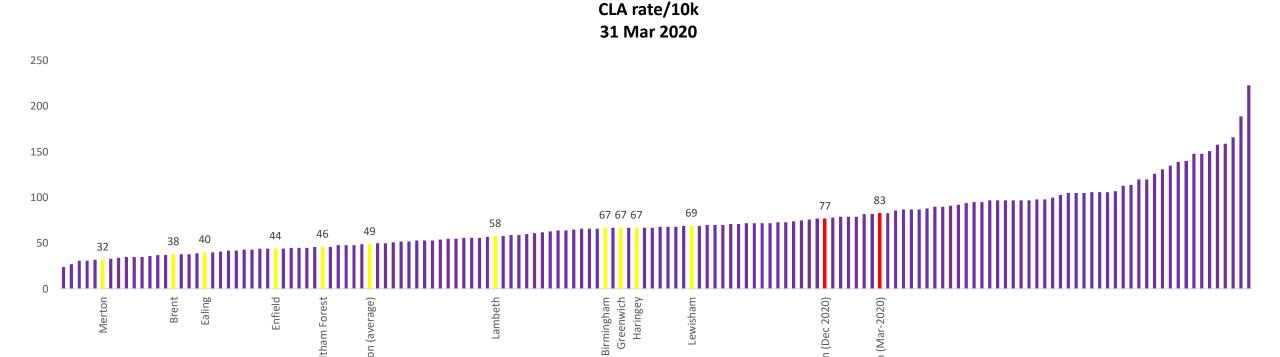


Local Authority	Population of 0-17 year olds ONS mid-2019 estimate	Unaccompanied asylum seeking children looked after at 31 March 2019-20	% of 0-17 population who are UASC	Government 0.07% quota	Number of UASC +/- Government 0.07% quota
Croydon	94,931	270	0.28%	66	204
Portsmouth	43,756	99	0.23%	31	68
Westminster	48,791	89	0.18%	34	55
Islington	42,424	67	0.16%	30	37
Solihull	47,549	69	0.15%	33	36
Hammersmith & Fulham	37,032	51	0.14%	26	25
Hillingdon	74,077	102	0.14%	52	50
Liverpool	96,052	130	0.14%	67	63
Kent	343,839	426	0.12%	241	185
Camden	52,407	52	0.10%	37	15
Manchester	122,914	115	0.09%	86	29
Waltham Forest	66,757	57	0.09%	47	10
Lambeth	62,085	52	0.08%	43	9
Newham	86,068	72	0.08%	60	12
Haringey	59,847	47	0.08%	42	5
Brent	77,687	61	0.08%	54	. 7
Enfield	84,309	64	0.08%	59	5

N8A - Unaccompanied Asylum Seeking Child   37   38   39   30   31   31   31   31   31   31   31	Curr	ent UASC ONLY	ent UASC ONLY	ent UASC ONLY	ent UASC ONLY	ent UASC ONLY	ent UASC ONLY	ent UASC ONLY	ent UASC ONLY	ent UASC ONLY
rent Care Leavers and Nationality titionality and current age  The state of the sta	Unaccompanied		N8A - Unaccompanied	Unaccompanied	Unaccompanied	Unaccompanied	Unaccompanied	Unaccompanied	Unaccompanied	Unaccompanied
18   19   20   21   22   23   24   25   Grand Total     19			Asylum Seeking							
18 19 20 21 22 23 24 25 Grand Total than   20 32 27 17 9 3 3 3 1 12 12 24 25 anian   21 20 42 22 16 2 1 1 12 4 12 4 12 4 10 1 1 1 1 1 1 1 1 1 1 1 1 1 1 1 1 1	Offind	Child's Category of Need	Child's Category of Need Child	Cilid's Category of Need Cilid	Critical Category of Need Critical	Critic's Category of Need Critic	Critical Category of Need Critical	Child's Category of Need Child	Child's Category of Need Child	Critical Category of Need Critical
than       20 32 27 17 9 3 3 1 112         anian       21 20 42 22 16 2 1 1 124         golan       2 2 2 16 2 1 1 124         inese       1 1 1 1 2 1 1 1 2         ngolese (DRC)       1 1 1 1 1 1 3         oppose (RC)       1 1 1 1 1 1 5 5         trean       12 16 12 14 10 6 70         iopian       4 7 8 3 3 2 2         inean       1 1 1 1 1 1 1 1 1 1 1 1 1 1 1 1 1 1 1		Current CLA and Nationality								
Anian 21 20 42 22 16 2 1 124 124 125 16 2 1 124 125 16 12 1 1 1 1 1 1 1 1 1 1 1 1 1 1 1 1 1		-	•							
golan         2         2           inese         1         1           ngolese (DRC)         1         1         1           ngolese (RC)         1         1         1         3           yptian         2         1         1         1         3           trean         12         16         12         14         10         6         70           iopian         4         7         8         3         22         2           inean         4         7         8         3         2         2         1		Afghan	*	*			*			
Inese (DRC) Ingolese (DRC) Ingolese (RC) Ing		Albanian								
Ingolese (DRC) Ingolese (RC) I	2 2	Algerian	-	•	· ·	· ·	*	*	*	•
Ingolese (RC)     1     1     1     1     3       Apptian     2     1     1     1     5       Itrean     12     16     12     14     10     6     70       Iniopian     4     7     8     3     22       Iniean     4     2     4     2     1     1     1       Inian     4     2     4     2     1     1     1     1       Inian     1     1     1     1     1     1     1     1       Inian     1	1 1	Angolan	-	*	*	*	*	· · · · · · · · · · · · · · · · · · ·	· · · · · · · · · · · · · · · · · · ·	*
Ayptian     2 1 1 1 1 1 5       Brean     12 16 12 14 10 6 70       Brooking trean     4 7 8 3 3 22       Brooking trean     1 1 1 2 1 1 1 1 1 1 1 1 1 1 1 1 1 1 1 1		Burundian								
trean       12 16 12 14 10 6       70         iopian       4 7 8 3       22         inean       1 1 1       2         nian       4 2 4 2 1       1 13         qi       2 3 4 1       1 1       11         rian       1 1 1       1 1       1         waiti       3 1       4       4         eerian       1 1 1       1 3       3         kistani       2 2 2 2 2 2 3 1 1 1 1 1 1 1 1 1 1 1 1 1		Chadian								
1   2   2   2   2   3   4   1   1   2   3   3   3   3   3   3   3   3   3		Egyptian								
inean       1       1       1       2         nian       4       2       4       2       1       13         qi       2       3       4       1       1       11         rian       1       1       1       1       1         waiti       3       1       4       4         eerian       1       1       1       1       3         rian       2       2       2       2       2         estinian       2       2       2       2       2         erra Leonean       2       2       2       2       2       2       2         mali       1       1       1       1       1       4		Eritrean								
nian       4       2       4       2       1       1       13         qi       2       3       4       1<		Ethiopian	·	·	·	·	·			
qi     2 3 4 1     1       rian     1     1       waiti     3 1     4       eerian     1     1       rth Korean     1     1     1       kistani     2     2       eestinian     1     1     1       ssian     1     1     1       grra Leonean     2     2     2       mali     1     1     1     1       Lankan     1     1     3     1     1       danese     2     1     1     3     1     1       rian     2     2     2     3     1     1     1       andan     1     1     3     3     2     3		Gambian								
rian		Guinean (Bissau)	, , ,	, ,	, , ,	, , ,	, , ,	· · · · · · · · · · · · · · · · · · ·		· · · · · · · · · · · · · · · · · · ·
waiti     3 1     4       eerian     1     1       th Korean     1     1     1       kistani     2     2       estinian     1     1     1       ssian     1     1     1     2       erra Leonean     2     2     2       mali     1     1     1     1     4       Lankan     1     1     3     1     1     9       rian     2     2     2     3     1     1     1       andan     1     1     3     2     3     7	2 3 4 1 1 1 11	Iranian						· ·		₹
erian     1     1     1       rth Korean     1     1     1     3       kistani     2     2       estinian     1     1     1       ssian     1     1     1     2       rra Leonean     2     2     2       mali     1     1     1     1     4       Lankan     1     1     3     1     1     9       rian     2     2     2     3     1     1     1       andan     1     1     1     1     1     1       thamese     13     6     13     3     2     3     7	1 1	Iraqi	·	·	·	·	·	· · · · · · · · · · · · · · · · · · ·		·
In the Korean     1     1     1     1     3       In the kistani     2     2     2       In the sesting and a size of t	3 1 4	Kuwaiti								
kistani     2     2       estinian     1     1       ssian     1     1     1       grra Leonean     2     2       mali     1     1     1     1     1       Lankan     1     1     1     1     1       danese     2     1     1     3     1     1     1       rian     2     2     2     3     1     1     1       andan     1     6     13     3     2     3	1 1	Mauritian								
estinian         1         1           ssian         1         1         2           gra Leonean         2         2         2           mali         1         1         1         1         4           Lankan         1         1         1         1         9         1 <td< td=""><td>1 1 1 3</td><td>Pakistani</td><td></td><td></td><td></td><td></td><td></td><td></td><td></td><td></td></td<>	1 1 1 3	Pakistani								
ssian     1     1     2       grra Leonean     2     2       mali     1     1     1     1     4       Lankan     1     1     3     1     1     9       rian     2     2     2     3     1     1     1       andan     1     6     13     3     2     3	2 2	Serbian	Serbian	Serbian	Serbian	Serbian	Serbian 1	Serbian 1	Serbian 1	Serbian 1
grad Leonean     2     2       mali     1     1     1     1     1       Lankan     1     1     3     1     1     9       danese     2     1     1     3     1     1     1     1       andan     2     2     2     3     1     1     1     1       thamese     13     6     13     3     2     3     3	1 1	Sierra Leonean	Sierra Leonean	Sierra Leonean 1	Sierra Leonean 1	Sierra Leonean 1	Sierra Leonean 1	Sierra Leonean 1	Sierra Leonean 1	Sierra Leonean 1
mali     1     1     1     1     4       Lankan     1     1     1     1       danese     2     1     1     3     1     1     9       rian     2     2     2     3     1     1     1     1       andan     1     6     13     3     2     3	1 1 2	Somali	Somali	Somali	Somali	Somali	Somali 1	Somali 1	Somali 1	Somali 1
Lankan     1     1       danese     2     1     1     3     1     1     9       rian     2     2     2     3     1     1     1     1       andan     1     6     13     3     2     3     3	2 2	Sri Lankan	Sri Lankan	Sri Lankan	Sri Lankan	Sri Lankan 1	Sri Lankan 1	Sri Lankan 1	Sri Lankan 1	Sri Lankan 1
danese     2 1 1 3 1 1 9       rian     2 2 2 3 1 1 1 1       andan     1 1 1 1       tnamese     13 6 13 3 2 37	1 1 1 1 4	Sudanese	Sudanese	Sudanese	Sudanese	Sudanese 1	Sudanese 1 4	Sudanese 1 4	Sudanese 1 4	Sudanese 1 4
rian 2 2 2 3 1 1 1 11 andan 1 1 1 1 1 1 1 1 1 1 1 1 1 1 1 1 1 1 1	1 1	Vietnamese	Vietnamese	Vietnamese	Vietnamese 3	Vietnamese 3 6 21	Vietnamese 3 6 21 22	Vietnamese 3 6 21 22 1	Vietnamese 3 6 21 22 1	Vietnamese 3 6 21 22 1
andan 1 1 tnamese 13 6 13 3 2 37	2 1 1 3 1 1 9	Grand Total	Grand Total	Grand Total 1 2	Grand Total 1 2 9 2	Grand Total 1 2 9 23 66	Grand Total 1 2 9 23 66 108	Grand Total 1 2 9 23 66 108 2	Grand Total 1 2 9 23 66 108 2	Grand Total 1 2 9 23 66 108 2
tnamese 13 6 13 3 2 37	2 2 2 3 1 1									
	1 1									
	13 6 13 3 2									
and Total 86 94 120 76 41 17 10 2 446	86 94 120 76 41 17 10 2 446									

# National Benchmarking of overall CLA numbers (Local and UASC)

#### **CLA Cohort per 10,000 against National Benchmarking DfE 19/20**



Lewishan

At the time 31.03.20 published benchmarking Croydon had 83/10k of CLA inclusive of our 0.34 UASC quota End of December 2020 Croydon CLA are 77/10k, a reduction of 6/10k per 0-17 population since March 2020

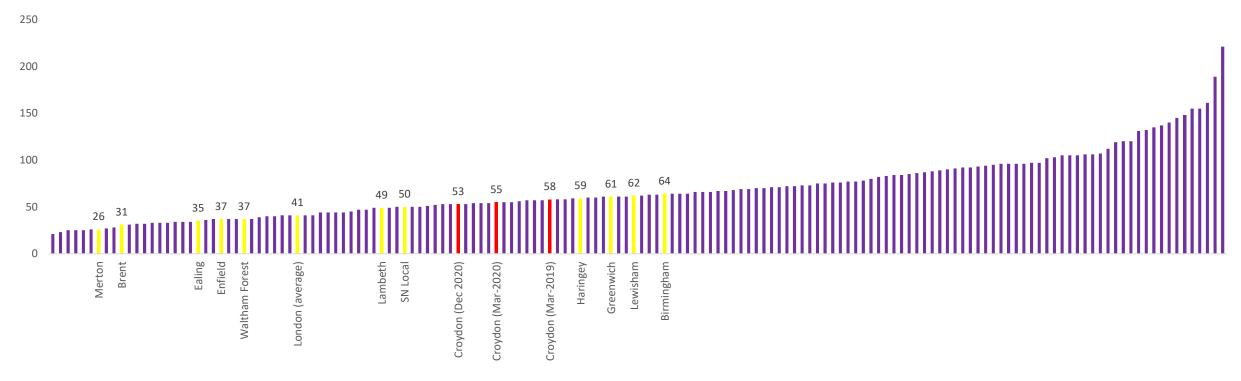
Source: DfE LAC statistics 2019/20 & ONS Mid Year Estimates

Waltham Forest



Brent

#### **CLA Local Rate 19/20**



If we compare just our Local CLA figures for National Benchmarking at 30.03.20 we had a local CLA population of 55/10k, a reduction of 5/10k since March 2019.

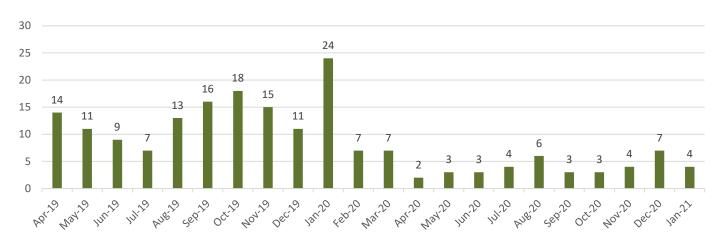
December 2020 local CLA figures for Croydon are 53/10k, against a SN avg. Local CLA 50/10k and a London avg. of 41/10k

Source: DfE LAC statistics 2019/20 & ONS Mid Year Estimates



#### **Impact of Covid-19**

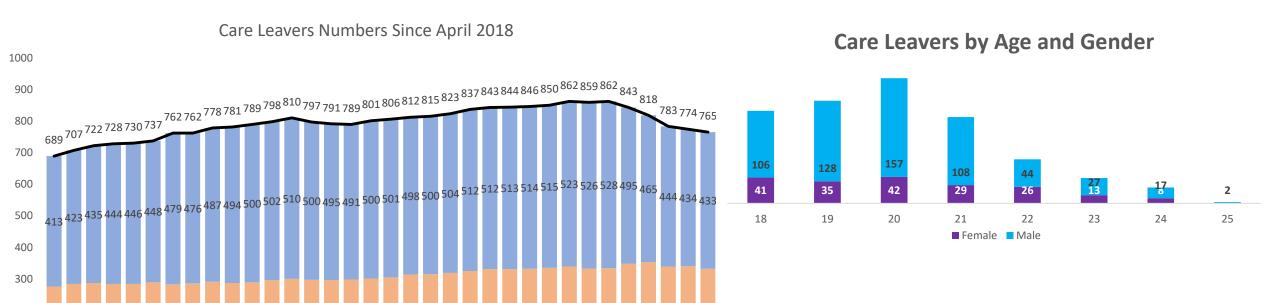
#### Number of new CLA in month who are UASC Apr 19 - Jan 21



- Croydon have continued to support children and young people who arrive at Lunar House throughout the pandemic
- Since March 2020 Croydon duty social workers have supported **108** young people who are 16+ to be transferred to our London partners via the voluntary pan London arrangements/rota
- During the same period, Croydon has accommodated 46 UASC children aged under 16
- The declining number of UASC we look after is directly linked to COVID restrictions in the UK, mainland Europe and now across the world, reducing the movements of people and freight
- Throughout 2020 most UASC children and young people have presented at costal ports as movement into the UK switched to small craft. This is linked to the reduced movements of vehicles across the UK boarder and increased checks



# Former UASC Care Leavers



Due to our historical and continued high numbers of UASC we have an increasing care leaving population (18 – 25 year olds) that has for many years had a disproportionate number of UASC compared to our local young people.

Whilst the number of new UASC arrivals have reduced, our current cohort continue to age into our Leaving Care service where funding reduces dramatically.

Jul-19

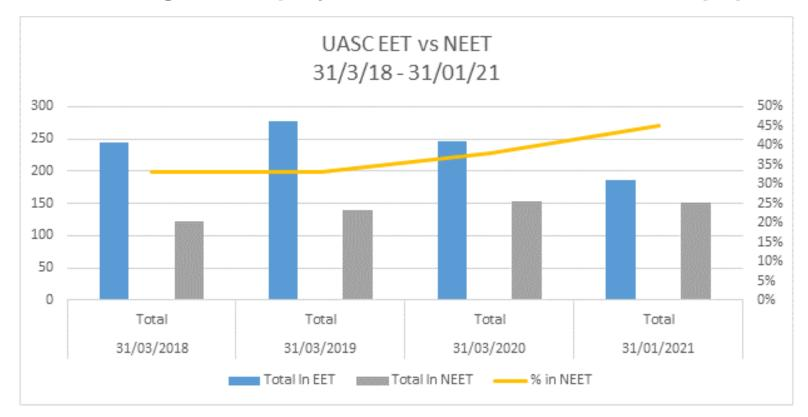
Nov-19

UASC —Total

200

100

#### Education, training and employment statistics for our UASC population



This continues to be an area that the Council are working on to address, the impact of Covid has meant that this has been more difficult and the statistics reflect this.

#### Pan London and NTS Consultation

- Croydon continues to be supported to relieve pressure of new arrivals at Lunar House via the voluntary pan London rota. As a result of COVID-19 restrictions, most London boroughs have fallen below the pan London threshold for receiving new referrals from the rota and have been very supportive throughout the pandemic.
- The government is currently consulting on a new framework in order to restart the National Transfer Scheme. We continue to wait for the outcome of the consultation but would like to see local authorities mandated to take UASC, alongside the direct transfer of new arrivals from port areas such as Croydon. We would hope that local authorities who are below the agreed threshold will do this in order to share the burden.

### Key forward risks

- The continued financial impact on Croydon due to the clear disproportionality in relation to the number of UASC which inevitably feeds into the numbers of former UASC care leavers.
- Our modelling indicates that if the number of children and young people in the council's care remains the same the numbers will reduce to 0.07% by 2031-32. Until that time Croydon is accommodating children at an annual cost of between £5.4 - £7.5m.
- If the number of new arrivals increase to Lunar House then local authorities' capacity within the current pan London rota could be placed under pressure. Croydon needs an effective National Transfer scheme so that new arrivals can be fairly dispersed. The risk is that the new arrangements, when confirmed, could fail as the previous scheme.
- Croydon continues to carry additional costs due to the nature of the asylum intake unit in our borough. These include providing duty social workers, the administering of the pan London arrangements and our age assessment team.
- Education school places commissioned for unaccompanied children and young people are currently funded by a combination of Pupil Premium Grant; Dedicated Schools Grant and Controlling Migration Fund. The latter funding stream is at risk from 2021/22, creating a pressure of £350k from March 2021. Continuing DSG funding is dependent on annual decisions by the School Forum.
- Health the immediate and often urgent physical and mental health needs of UASC puts significant
  pressure on the rest of the system, impacting residents' ability to access services more quickly,
  benefit from earlier intervention thus preventing the escalation of problems and reducing costs in
  the long term.
- Capitalisation request The impact of the high numbers of unaccompanied children and young
  people in previous years has undoubtedly contributed to the Council's current financial position, and
  our modelling suggests that without decisive action this will continue for many years to come. It
  would compound the already unfair position for Croydon if these additional historic and future costs
  have to funded and repaid as part of the loan requested from central government.

# Ongoing work with Home Office

### Croydon Children's Services are in conversation with the DfE, Home Office and HMCLG requesting additional practical and financial support which include the following:

- Requesting that new arrivals are directly transferred to local authorities who are under the 0.07% threshold.
- That current Croydon UASC who are in placements in other areas are transferred to the care of the host local authority (accepting statutory and financial responsibility).
- A direct request for additional funding for the exceptional costs due to the location of Lunar House, this includes the cost of our duty function and undertaking age assessments for children age disputed by the Home Office, with the associated legal costs.
- That children in our care and care leavers asylum applications are prioritised, so those who are granted leave to remain can access universal services such as Housing Benefit and Universal Credit.
- Support transferring young people to Home Office accommodation and support who are Appeal Rights Exhausted and cannot return home.

